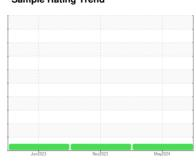


OIL ANALYSIS REPORT

Sample Rating Trend







Machine Id
SWING Q1C
Component
Screw Compressor
Fluid

CAMCO 717 HT (--- GAL)

Recommendation

Resample at the next service interval to monitor.

Wear

All component wear rates are normal.

Contamination

There is no indication of any contamination in the oil.

Fluid Condition

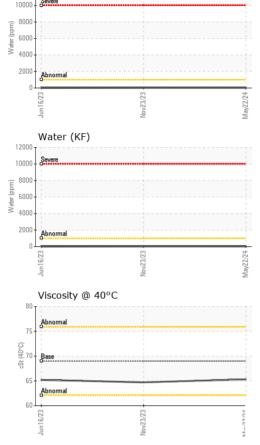
The AN level is acceptable for this fluid. The condition of the oil is suitable for further service.

SAMPLE INFORM	MATION	method	limit/base	current	history1	history2
Sample Number		Client Info		WC0887190	WC0826458	WC0824929
Sample Date		Client Info		22 May 2024	23 Nov 2023	16 Jun 2023
Machine Age	hrs	Client Info		62919	59416	56355
Oil Age	hrs	Client Info		0	0	0
Oil Changed		Client Info		N/A	N/A	N/A
Sample Status				NORMAL	NORMAL	NORMAL
WEAR METALS		method	limit/base	current	history1	history2
Iron	ppm	ASTM D5185m	>60	0	0	2
Chromium	ppm	ASTM D5185m	>4	0	0	0
Nickel	ppm	ASTM D5185m		0	0	0
Titanium	ppm	ASTM D5185m		0	0	0
Silver	ppm	ASTM D5185m		0	0	0
Aluminum	ppm	ASTM D5185m	>5	0	0	<1
Lead	ppm	ASTM D5185m	>10	0	0	0
Copper	ppm	ASTM D5185m	>30	0	0	0
Tin	ppm	ASTM D5185m	>15	0	<1	0
Vanadium	ppm	ASTM D5185m		0	0	0
Cadmium	ppm	ASTM D5185m		0	<1	0
ADDITIVES		method	limit/base	current	history1	history2
ADDITIVES Boron	ppm	method ASTM D5185m	limit/base	current 0	history1	history2
	ppm ppm		limit/base			
Boron		ASTM D5185m	limit/base	0	0	0
Boron Barium	ppm	ASTM D5185m ASTM D5185m	limit/base	0	0	0
Boron Barium Molybdenum	ppm ppm	ASTM D5185m ASTM D5185m ASTM D5185m	limit/base	0 0 0	0 0 0	0 0 0
Boron Barium Molybdenum Manganese	ppm ppm	ASTM D5185m ASTM D5185m ASTM D5185m ASTM D5185m	limit/base	0 0 0	0 0 0 <1	0 0 0 <1
Boron Barium Molybdenum Manganese Magnesium	ppm ppm ppm	ASTM D5185m ASTM D5185m ASTM D5185m ASTM D5185m ASTM D5185m	limit/base	0 0 0 0	0 0 0 <1 0	0 0 0 <1 0
Boron Barium Molybdenum Manganese Magnesium Calcium	ppm ppm ppm ppm ppm	ASTM D5185m ASTM D5185m ASTM D5185m ASTM D5185m ASTM D5185m ASTM D5185m	limit/base	0 0 0 0 0	0 0 0 <1 0	0 0 0 <1 0
Boron Barium Molybdenum Manganese Magnesium Calcium Phosphorus	ppm ppm ppm ppm ppm ppm	ASTM D5185m ASTM D5185m ASTM D5185m ASTM D5185m ASTM D5185m ASTM D5185m ASTM D5185m	limit/base	0 0 0 0 0 0	0 0 0 <1 0	0 0 0 <1 0
Boron Barium Molybdenum Manganese Magnesium Calcium Phosphorus Zinc	ppm ppm ppm ppm ppm ppm ppm	ASTM D5185m ASTM D5185m ASTM D5185m ASTM D5185m ASTM D5185m ASTM D5185m ASTM D5185m ASTM D5185m	limit/base	0 0 0 0 0 0	0 0 0 <1 0 1 1	0 0 0 <1 0 0
Boron Barium Molybdenum Manganese Magnesium Calcium Phosphorus Zinc Sulfur	ppm ppm ppm ppm ppm ppm ppm	ASTM D5185m ASTM D5185m ASTM D5185m ASTM D5185m ASTM D5185m ASTM D5185m ASTM D5185m ASTM D5185m ASTM D5185m		0 0 0 0 0 0 0 0	0 0 0 <1 0 1 1 0 23	0 0 0 <1 0 0 0 0
Boron Barium Molybdenum Manganese Magnesium Calcium Phosphorus Zinc Sulfur CONTAMINANTS	ppm ppm ppm ppm ppm ppm ppm	ASTM D5185m	limit/base	0 0 0 0 0 0 0 0 0 8	0 0 0 <1 0 1 1 0 23	0 0 0 <1 0 0 0 0 18
Boron Barium Molybdenum Manganese Magnesium Calcium Phosphorus Zinc Sulfur CONTAMINANTS	ppm ppm ppm ppm ppm ppm ppm ppm	ASTM D5185m	limit/base	0 0 0 0 0 0 0 0 0 8 current	0 0 0 <1 0 1 1 0 23 history1	0 0 0 0 <1 0 0 0 0 18 history2
Boron Barium Molybdenum Manganese Magnesium Calcium Phosphorus Zinc Sulfur CONTAMINANTS Silicon Sodium	ppm ppm ppm ppm ppm ppm ppm ppm	ASTM D5185m	limit/base >50 >20	0 0 0 0 0 0 0 0 0 8 current	0 0 0 <1 0 1 1 0 23 history1	0 0 0 0 <1 0 0 0 0 18 history2
Boron Barium Molybdenum Manganese Magnesium Calcium Phosphorus Zinc Sulfur CONTAMINANTS Silicon Sodium Potassium	ppm ppm ppm ppm ppm ppm ppm ppm ppm	ASTM D5185m	limit/base >50 >20	0 0 0 0 0 0 0 0 0 8 current	0 0 0 <1 0 1 1 0 23 history1 <1 <1	0 0 0 0 <1 0 0 0 0 18 history2
Boron Barium Molybdenum Manganese Magnesium Calcium Phosphorus Zinc Sulfur CONTAMINANTS Silicon Sodium Potassium Water	ppm ppm ppm ppm ppm ppm ppm ppm ppm ppm	ASTM D5185m	limit/base >50 >20 >0.1	0 0 0 0 0 0 0 0 0 8 current 0 1 <1 0.0	0 0 0 <1 0 1 1 1 0 23 history1 <1 <1 <1 0.001	0 0 0 0 <1 0 0 0 0 18 history2 0 0



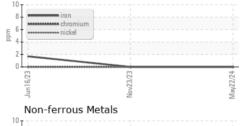
Water (KF)

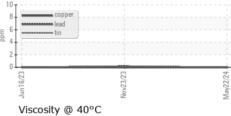
OIL ANALYSIS REPORT

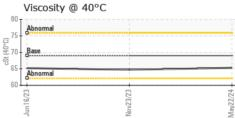


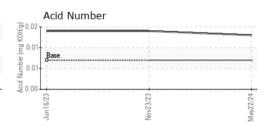
VISUAL		method	limit/base	current	history1	history2
White Metal	scalar	*Visual	NONE	NONE	NONE	NONE
Yellow Metal	scalar	*Visual	NONE	NONE	NONE	NONE
Precipitate	scalar	*Visual	NONE	NONE	NONE	NONE
Silt	scalar	*Visual	NONE	NONE	NONE	NONE
Debris	scalar	*Visual	NONE	LIGHT	NONE	LIGHT
Sand/Dirt	scalar	*Visual	NONE	NONE	NONE	NONE
Appearance	scalar	*Visual	NORML	NORML	NORML	NORML
Odor	scalar	*Visual	NORML	NORML	NORML	NORML
Emulsified Water	scalar	*Visual	>0.1	NEG	NEG	NEG
Free Water	scalar	*Visual		NEG	NEG	NEG
FLUID PROPERT	TES	method	limit/base	current	history1	history2
Visc @ 40°C	cSt	ASTM D445	69	65.3	64.7	65.2
SAMPLE IMAGES	5	method	limit/base	current	history1	history2
Color						
Bottom						















Laboratory Sample No.

: WC0887190 Lab Number : 06219753 Unique Number : 11097950

: WearCheck USA - 501 Madison Ave., Cary, NC 27513 Received

: 25 Jun 2024 **Tested** : 26 Jun 2024 Diagnosed

: 26 Jun 2024 - Don Baldridge

US 95376 Contact: DOUG CHITWOOD cchitwood@leprino.com T: (209)835-8340

LEPRINO FOODS - TRACY

2401 MACARTHUR DR

F: (209)835-1826

Test Package : IND 2 (Additional Tests: KF) Certificate 12367

To discuss this sample report, contact Customer Service at 1-800-237-1369. * - Denotes test methods that are outside of the ISO 17025 scope of accreditation.

Statements of conformity to specifications are based on the simple acceptance decision rule (JCGM 106:2012)

TRACY, CA