

OIL ANALYSIS REPORT

Sample Rating Trend

1.....................

NORMAL

KAESER 1625157 - YANFENG (S/N 1025)

Component Compressor

Fluid KAESER SIGMA (OEM) S-460 (15 GAL)

DIAGNOSIS

Recommendation

Resample at the next service interval to monitor.

Wear

All component wear rates are normal.

Contamination

There is no indication of any contamination in the oil.

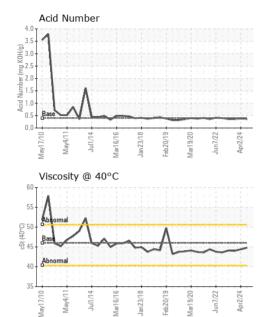
Fluid Condition

The AN level is acceptable for this fluid. The condition of the oil is suitable for further service.

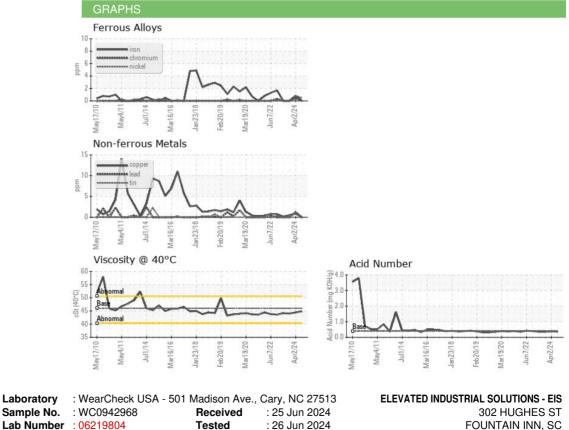
SAMPLE INFORM	NATION	method	limit/base	current	history1	history2
Sample Number		Client Info		WC0942968	WC0915281	WC0863731
Sample Date		Client Info		20 Jun 2024	02 Apr 2024	09 Nov 2023
Machine Age	hrs	Client Info		100691	100000	10640
Oil Age	hrs	Client Info		100691	1000	1
Oil Changed		Client Info		N/A	Changed	Not Changd
Sample Status				NORMAL	NORMAL	NORMAL
CONTAMINATIO	N	method	limit/base	current	history1	history2
Water		WC Method	>0.05	NEG	NEG	NEG
WEAR METALS		method	limit/base	current	history1	history2
Iron	ppm	ASTM D5185m	>50	0	<1	0
Chromium	ppm	ASTM D5185m	>10	0	<1	0
Nickel	ppm	ASTM D5185m	>3	<1	<1	0
Titanium	ppm	ASTM D5185m	>3	0	<1	0
Silver	ppm	ASTM D5185m	>2	0	0	0
Aluminum	ppm	ASTM D5185m	>10	<1	1	0
Lead	ppm	ASTM D5185m	>10	0	1	0
Copper	ppm	ASTM D5185m	>50	0	<1	<1
Tin	ppm	ASTM D5185m	>10	0	1	0
Vanadium	ppm	ASTM D5185m		0	<1	0
Cadmium	ppm	ASTM D5185m		0	<1	0
ADDITIVES		method	limit/base	current	history1	history2
Boron	ppm	ASTM D5185m		0	0	0
Barium	ppm	ASTM D5185m	90	83	60	61
Molybdenum	ppm	ASTM D5185m		0	<1	0
Manganese	ppm	ASTM D5185m		<1	<1	<1
Magnesium	ppm	ASTM D5185m	90	86	75	78
Calcium	ppm	ASTM D5185m	2	0	5	<1
Phosphorus	ppm	ASTM D5185m		3	3	3
Zinc	ppm	ASTM D5185m		0	2	0
Sulfur	ppm	ASTM D5185m		22708	20971	18493
CONTAMINANTS		method	limit/base	current	history1	history2
Silicon	ppm	ASTM D5185m	>25	<1	0	0
Sodium	ppm	ASTM D5185m		5	5	4
Potassium	ppm	ASTM D5185m	>20	1	2	0
FLUID DEGRADA		method	limit/base	current	history1	history2
Acid Number (AN)	mg KOH/g	ASTM D8045	0.4	0.36	0.38	0.36

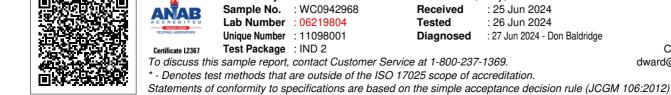


OIL ANALYSIS REPORT



VISUAL		method	limit/base	current	history1	history2
White Metal	scalar	*Visual	NONE	NONE	NONE	NONE
Yellow Metal	scalar	*Visual	NONE	NONE	NONE	NONE
Precipitate	scalar	*Visual	NONE	NONE	NONE	NONE
Silt	scalar	*Visual	NONE	NONE	NONE	NONE
Debris	scalar	*Visual	NONE	LIGHT	NONE	NONE
Sand/Dirt	scalar	*Visual	NONE	NONE	NONE	NONE
Appearance	scalar	*Visual	NORML	NORML	NORML	NORML
Odor	scalar	*Visual	NORML	NORML	NORML	NORML
Emulsified Water	scalar	*Visual	>0.05	NEG	NEG	NEG
Free Water	scalar	*Visual		NEG	NEG	NEG
FLUID PROPERT	IES	method	limit/base	current	history1	history2
Visc @ 40°C	cSt	ASTM D445	46	44.8	44.4	44.0
SAMPLE IMAGES	3	method	limit/base	current	history1	history2
Color						
Bottom						





302 HUGHES ST 302 HUGHES ST FOUNTAIN INN, SC US 29644 Contact: DARRIN WARD dward@elevatedindustrial.com T: 106:2012) F: (864)862-7653

Submitted By: DARRIN WARD