

## **OIL ANALYSIS REPORT**

### NORMAL

Machine Id

# C-9102 AC 2 (S/N U101502562)

Air Compressor

USPI MAX FG AIR 46 (--- GAL)

#### DIAGNOSIS

#### Recommendation

Resample at the next service interval to monitor.

#### Wear

All component wear rates are normal.

#### Contamination

There is no indication of any contamination in the component. The amount and size of particulates present in the system is acceptable.

#### Fluid Condition

The AN level is acceptable for this fluid. The condition of the oil is suitable for further service.

| 1000    |           |                     |                            | and the second  |  |
|---------|-----------|---------------------|----------------------------|---|--|
| 1.1     |           |                     |                            |   |  |
|         |           |                     |                            |   |  |
|         |           |                     |                            |   |  |
| 1000    |           |                     |                            | Tenensis a  |  |
| 1.1     |           |                     |                            |   |  |
| 1.1     |           |                     |                            |   |  |
| 1.0.00  |           |                     |                            |   |  |
| 1000    |           |                     |                            |   |  |
| 1.1     |           |                     |                            |   |  |
| 12.1    |           |                     |                            |   |  |
| - Lines |           |                     |                            |   |  |
| 10.0    |           |                     |                            |   |  |
|         |           |                     |                            |   |  |
| 1.1     |           |                     |                            |   |  |
| 1000    |           |                     |                            | a second s |  |
|         |           |                     |                            |   |  |
|         |           |                     |                            |   |  |
|         |           |                     |                            |   |  |
| 1000    |           |                     |                            |   |  |
| 10.00   |           |                     |                            |   |  |
| 1.1     |           |                     |                            |   |  |
|         |           |                     |                            |   |  |
| 1.1     |           |                     |                            |   |  |
| 1.1     |           |                     |                            |   |  |
|         |           |                     |                            |   |  |
| 1.      |           |                     |                            |   |  |
| 100     |           |                     |                            |   |  |
| 1.1     |           |                     | 📥                          |   |  |
|         |           |                     |                            |   |  |
| 1.0.00  |           |                     |                            |   |  |
| 10.1    |           |                     |                            |   |  |
|         |           |                     |                            |   |  |
|         |           |                     |                            |   |  |
|         |           |                     |                            | 22 4 2024   |  |
| v201!   | 5 Nov2016 | Dec2017 Jan2019 Jan | 2020 Feb2021 Mar2022 Apr20 | 23 Apr2024  |  |

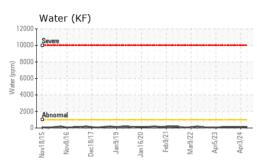
#### SAMPLE INFORMATION method USPM37027 USPM28671 USPM28669 Sample Number **Client Info** 08 Jul 2024 03 Apr 2024 Sample Date Client Info 09 Jan 2024 0 Machine Age hrs Client Info 0 0 Oil Age hrs Client Info 0 0 0 Oil Changed N/A N/A N/A **Client Info** NORMAL Sample Status NORMAL NORMAL WEAR METALS >70 0 0 0 Iron ppm ASTM D5185m Chromium ASTM D5185m >15 0 0 0 ppm Nickel ppm ASTM D5185m >6 0 0 0 Titanium ASTM D5185m 0 0 0 ppm 0 0 Silver ppm ASTM D5185m 0 Aluminum ASTM D5185m >10 0 <1 0 ppm Lead ASTM D5185m >20 0 0 0 ppm ASTM D5185m 0 0 Copper >80 0 ppm Tin ppm ASTM D5185m >15 0 <1 0 Vanadium ASTM D5185m 0 0 0 ppm Cadmium ppm ASTM D5185m 0 0 0 0 0 0 0 Boron ppm ASTM D5185m Barium ppm ASTM D5185m 0 0 0 0 0 0 Molybdenum ASTM D5185m 0 0 ppm 0 0 0 Manganese ppm ASTM D5185m 0 0 Magnesium ASTM D5185m 0 ppm <1 0 0 0 Calcium ppm ASTM D5185m 0 Phosphorus ppm ASTM D5185m 0 0 0 0 Zinc ASTM D5185m 0 0 0 0 ppm 0 Sulfur ASTM D5185m 0 0 14 ppm CONTAMINANTS Silicon ppm ASTM D5185m >12 <1 0 0 Sodium ppm ASTM D5185m <1 <1 0 Potassium ASTM D5185m >20 0 0 ء1 ppm 0.013 0.008 Water % ASTM D6304 >0.1 0.011 ASTM D6304 137 84 ppm Water ppm >1000 117 FLUID CLEANLINESS >10000 162 230 Particles >4µm ASTM D7647 367 >2500 35 56 Particles >6µm ASTM D7647 94 Particles >14µm ASTM D7647 >320 3 5 12 Particles >21µm ASTM D7647 >80 1 2 4 Particles >38µm ASTM D7647 >20 0 0 1 Particles >71µm ASTM D7647 0 0 >4 0 **Oil Cleanliness** >20/18/15 15/12/9 15/13/10 16/14/11 ISO 4406 (c) FLUID DEGRADATION Acid Number (AN) mg KOH/g ASTM D8045 0.16 0.40 0.78 0.26

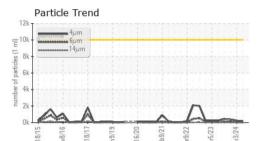
Report Id: CARCHAPRO [WUSCAR] 06236002 (Generated: 07/16/2024 12:47:09) Rev: 1

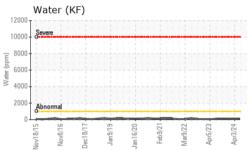
Contact/Location: ? ? - CARCHAPRO Page 1 of 2

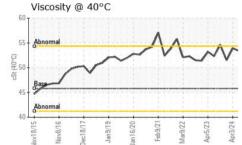


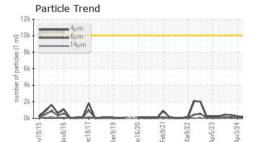
# **OIL ANALYSIS REPORT**





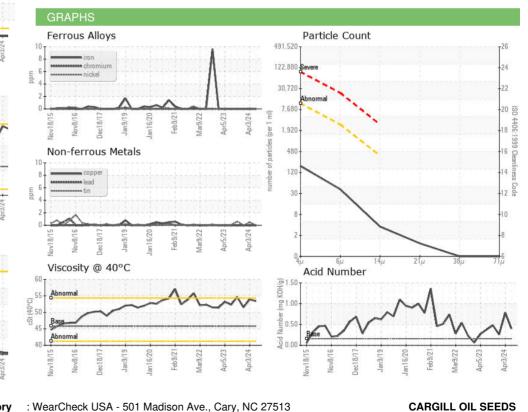






| VISUAL           |        | method    | limit/base | current | history1 | history2 |
|------------------|--------|-----------|------------|---------|----------|----------|
| White Metal      | scalar | *Visual   | NONE       | NONE    | NONE     | NONE     |
| Yellow Metal     | scalar | *Visual   | NONE       | NONE    | NONE     | NONE     |
| Precipitate      | scalar | *Visual   | NONE       | NONE    | NONE     | NONE     |
| Silt             | scalar | *Visual   | NONE       | NONE    | NONE     | NONE     |
| Debris           | scalar | *Visual   | NONE       | NONE    | NONE     | NONE     |
| Sand/Dirt        | scalar | *Visual   | NONE       | NONE    | NONE     | NONE     |
| Appearance       | scalar | *Visual   | NORML      | NORML   | NORML    | NORML    |
| Odor             | scalar | *Visual   | NORML      | NORML   | NORML    | NORML    |
| Emulsified Water | scalar | *Visual   | >0.1       | NEG     | NEG      | NEG      |
| Free Water       | scalar | *Visual   |            | NEG     | NEG      | NEG      |
| FLUID PROPERT    | IES    | method    | limit/base | current | history1 | history2 |
| Visc @ 40°C      | cSt    | ASTM D445 | 45.8       | 53.4    | 53.9     | 51.5     |
| SAMPLE IMAGES    | 5      | method    | limit/base | current | history1 | history2 |
| Color            |        |           |            |         |          | •        |
|                  |        |           |            |         |          |          |

Bottom

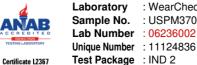


: 15 Jul 2024

: 16 Jul 2024

: 16 Jul 2024 - Doug Bogart





To discuss this sample report, contact Customer Service at 1-800-237-1369.

: USPM37027

\* - Denotes test methods that are outside of the ISO 17025 scope of accreditation.

Statements of conformity to specifications are based on the simple acceptance decision rule (JCGM 106:2012)

Received

Diagnosed

Tested

Contact/Location: ? ? - CARCHAPRO Page 2 of 2

5000 SOUTH BLVD CHARLOTTE, NC US 28217

Contact:

T:

F: