

### **OIL ANALYSIS REPORT**

Sample Rating Trend



Machine Id

# BUSCH VP-9C (S/N 5595733)

Component Vacuum Pump Fluid

USPI VAC 100 (--- GAL)

#### DIAGNOSIS

#### Recommendation

Resample at the next service interval to monitor.

#### Wear

All component wear rates are normal.

#### Contamination

There is no indication of any contamination in the component. The amount and size of particulates present in the system is acceptable.

#### Fluid Condition

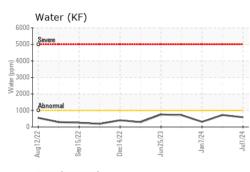
The AN level is acceptable for this fluid. The condition of the oil is suitable for further service.

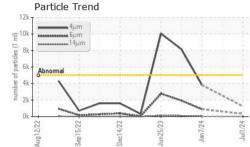
SAMPLE INFORM	ATION	method	limit/base	current	history1	history2
Sample Number		Client Info		USPM37023	USPM36563	USPM30529
Sample Date		Client Info		01 Jul 2024	31 Mar 2024	07 Jan 2024
Machine Age	hrs	Client Info		0	0	0
Oil Age	hrs	Client Info		0	0	0
Oil Changed		Client Info		N/A	N/A	N/A
Sample Status				NORMAL	ABNORMAL	ATTENTION
WEAR METALS		method	limit/base	current	history1	history2
Iron	ppm	ASTM D5185m	>20	0	0	<1
Chromium	ppm	ASTM D5185m	>20	0	0	<1
Nickel	ppm	ASTM D5185m	>20	0	<1	<1
Titanium	ppm	ASTM D5185m		0	0	<1
Silver	ppm	ASTM D5185m		0	0	0
Aluminum	ppm	ASTM D5185m	>20	0	0	2
Lead	ppm	ASTM D5185m	>20	0	0	<1
Copper	ppm		>20	0	0	<1
Tin	ppm	ASTM D5185m	>20	0	<1	<1
Vanadium	ppm	ASTM D5185m	~20	0	<1	0
Cadmium	ppm	ASTM D5185m		0	0	<1
ADDITIVES	pp	method	limit/base	current	history1	history2
Boron	ppm	ASTM D5185m	0	0	0	0
Barium	ppm	ASTM D5185m	0	0	0	0
Molybdenum	ppm	ASTM D5185m	0	0	0	<1
Manganese	ppm	ASTM D5185m		0	0	<1
Magnesium	ppm	ASTM D5185m	0	0	0	0
Calcium	ppm	ASTM D5185m	0	0	0	<1
Phosphorus	ppm	ASTM D5185m	1800	824	797	568
Zinc	ppm	ASTM D5185m	0	0	0	0
Sulfur	ppm	ASTM D5185m	0	0	46	76
CONTAMINANTS		method	limit/base	current	history1	history2
Silicon	ppm	ASTM D5185m	>15	6	3	6
Sodium	ppm	ASTM D5185m		<1	<1	0
Potassium	ppm	ASTM D5185m	>20	<1	2	<1
Water	%	ASTM D6304	>.1	0.058	0.072	0.031
ppm Water	ppm	ASTM D6304	>1000	588	721	314
FLUID CLEANLIN	ESS	method	limit/base	current	history1	history2
Particles >4µm		ASTM D7647	>5000	1236		3815
Particles >6µm		ASTM D7647	>1300	340		886
Particles >14µm		ASTM D7647	>160	14		35
Particles >21µm		ASTM D7647	>40	3		5
		ASTM D7647 ASTM D7647	>40 >10	3 0		5 0
Particles >21µm			>10			
Particles >21µm Particles >38µm		ASTM D7647	>10	0		0
Particles >21µm Particles >38µm Particles >71µm	TION	ASTM D7647 ASTM D7647	>10 >3	0 0		0 0

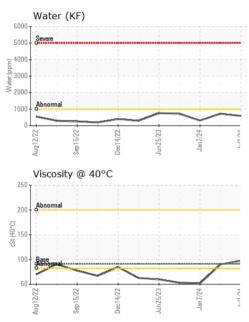
Contact/Location: SERVICE MANAGER ? - TYSAMAPRO




## **OIL ANALYSIS REPORT**



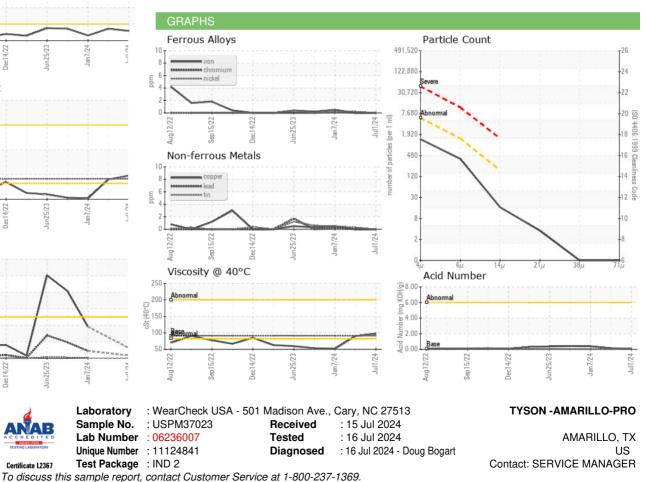






Ĕ

VISUAL		method	limit/base	current	history1	history2
White Metal	scalar	*Visual	NONE	NONE	NONE	NONE
Yellow Metal	scalar	*Visual	NONE	NONE	NONE	NONE
Precipitate	scalar	*Visual	NONE	NONE	NONE	NONE
Silt	scalar	*Visual	NONE	NONE	NONE	NONE
Debris	scalar	*Visual	NONE	NONE	🔺 MODER	NONE
Sand/Dirt	scalar	*Visual	NONE	NONE	NONE	NONE
Appearance	scalar	*Visual	NORML	NORML	NORML	NORML
Odor	scalar	*Visual	NORML	NORML	NORML	NORML
Emulsified Water	scalar	*Visual	>.1	NEG	NEG	NEG
Free Water	scalar	*Visual		NEG	NEG	NEG
FLUID PROPERT	IES	method	limit/base	current	history1	history2
Visc @ 40°C	cSt	ASTM D445	91	97.5	90.0	51.8
SAMPLE IMAGES	3	method	limit/base	current	history1	history2
Color					V N	
Bottom						



\* - Denotes test methods that are outside of the ISO 17025 scope of accreditation.

Statements of conformity to specifications are based on the simple acceptance decision rule (JCGM 106:2012)

Report Id: TYSAMAPRO [WUSCAR] 06236007 (Generated: 07/16/2024 12:47:55) Rev: 1

Certificate 12367

Contact/Location: SERVICE MANAGER ? - TYSAMAPRO

T:

F: