

OIL ANALYSIS REPORT

Sample Rating Trend

NORMAL

Speedway [Speedway] Oil - Starboard Main Engine

Starboard Main Engine

MOBIL MOBILGARD 410 NC (270 GAL)





Recommendation

Resample at the next service interval to monitor. (Customer Sample Comment:

Top Up Amount: 78 GAL)

All component wear rates are normal for time on oil.

Contamination

There is no indication of any contamination in the

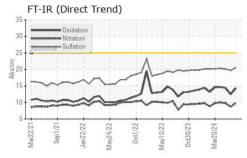
Fluid Condition

The BN result indicates that there is suitable alkalinity remaining in the oil. The condition of the oil is suitable for further service.

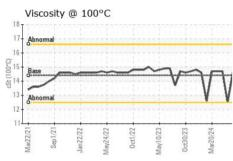
SAMPLE INFORMATION method limit/base current history1 history1 Sample Number Client Info WC0845794 WC0845791 WC08457 Sample Date Client Info 08 Jul 2024 11 Jun 2024 15 May 2 Machine Age hrs Client Info 20814 20361 19990 Oil Age hrs Client Info 18841 18338 18741 Oil Changed Client Info Oil Added Filtered Oil Added Sample Status NORMAL NORMAL NORMAL NORMAL CONTAMINATION method limit/base current history1 history1 Fuel WC Method >4.0 <1.0 <1.0 <1.0 Glycol WC Method NEG NEG NEG	797 2024 d
Sample Date Client Info 08 Jul 2024 11 Jun 2024 15 May 2 Machine Age hrs Client Info 20814 20361 19990 Oil Age hrs Client Info 18841 18338 18741 Oil Changed Client Info Oil Added Filtered Oil Added Sample Status NORMAL NORMAL NORMAL NORMAL CONTAMINATION method limit/base current history1 history1 Fuel WC Method >4.0 <1.0 <1.0 <1.0	d -
Machine Age hrs Client Info 20814 20361 19990 Oil Age hrs Client Info 18841 18338 18741 Oil Changed Client Info Oil Added Filtered Oil Added Sample Status NORMAL NORMAL NORMAL NORMAL CONTAMINATION method limit/base current history1 history1 Fuel WC Method >4.0 <1.0 <1.0 <1.0	d -
Oil Age hrs Client Info 18841 18338 18741 Oil Changed Client Info Oil Added Filtered Oil Added Sample Status NORMAL NORMAL NORMAL NORMAL CONTAMINATION method limit/base current history1 history1 Fuel WC Method >4.0 <1.0 <1.0 <1.0	-
Oil Changed Client Info Oil Added Filtered Oil Added Sample Status NORMAL NORMAL NORMAL CONTAMINATION method limit/base current history1 history1 Fuel WC Method >4.0 <1.0 <1.0 <1.0	-
Sample Status NORMAL NORMAL NORMAL CONTAMINATION method limit/base current history1 history1 Fuel WC Method >4.0 <1.0 <1.0 <1.0	-
CONTAMINATION method limit/base current history1 histor Fuel WC Method >4.0 <1.0 <1.0 <1.0	
Fuel WC Method >4.0 <1.0 <1.0 <1.0	rv2
	<i>)</i> –
Glycol WC Method NEG NEG NEG	
WEAR METALS method limit/base current history1 history	ry2
Iron ppm ASTM D5185m >75 9 4 10	
Chromium ppm ASTM D5185m >8 <1	
Nickel ppm ASTM D5185m >2 0 <1 0	
Titanium ppm ASTM D5185m >3 0 0 0	
Silver ppm ASTM D5185m >2 0 0 <1	
Aluminum ppm ASTM D5185m >15 5 4	
Lead ppm ASTM D5185m >18 3 2 5	
Copper ppm ASTM D5185m >80 18 11 18	
Tin ppm ASTM D5185m >14 4 2 5	
Vanadium ppm ASTM D5185m 0 0	
Cadmium ppm ASTM D5185m 0 0 0	
ADDITIVES method limit/base current history1 history	ry2
Boron ppm ASTM D5185m 0 2 1	
Barium ppm ASTM D5185m 0 0	
Molybdenum ppm ASTM D5185m 6 2 9	
Manganese ppm ASTM D5185m 0 <1 <1	
Manuscrium AOTH DE40Eu	
Magnesium ppm ASTM D5185m 50 32 54	
Magnesium ppm ASIM DS185m 50 32 54 Calcium ppm ASTM DS185m 3116 2918 3188	
pp	
Calcium ppm ASTM D5185m 3116 2918 3188	
Calcium ppm ASTM D5185m 3116 2918 3188 Phosphorus ppm ASTM D5185m 36 19 37	
Calcium ppm ASTM D5185m 3116 2918 3188 Phosphorus ppm ASTM D5185m 36 19 37 Zinc ppm ASTM D5185m 10 34 18 35	ry2
Calcium ppm ASTM D5185m 3116 2918 3188 Phosphorus ppm ASTM D5185m 36 19 37 Zinc ppm ASTM D5185m 10 34 18 35 Sulfur ppm ASTM D5185m 5060 4976 5241	ry2
Calcium ppm ASTM D5185m 3116 2918 3188 Phosphorus ppm ASTM D5185m 36 19 37 Zinc ppm ASTM D5185m 10 34 18 35 Sulfur ppm ASTM D5185m 5060 4976 5241 CONTAMINANTS method limit/base current history1 history1	ry2
Calcium ppm ASTM D5185m 3116 2918 3188 Phosphorus ppm ASTM D5185m 36 19 37 Zinc ppm ASTM D5185m 10 34 18 35 Sulfur ppm ASTM D5185m 5060 4976 5241 CONTAMINANTS method limit/base current history1 history1 Silicon ppm ASTM D5185m >20 6 5 5	ry2
Calcium ppm ASTM D5185m 3116 2918 3188 Phosphorus ppm ASTM D5185m 36 19 37 Zinc ppm ASTM D5185m 10 34 18 35 Sulfur ppm ASTM D5185m 5060 4976 5241 CONTAMINANTS method limit/base current history1 history1 Silicon ppm ASTM D5185m >20 6 5 5 Sodium ppm ASTM D5185m >75 3 3 2	ry2
Calcium ppm ASTM D5185m 3116 2918 3188 Phosphorus ppm ASTM D5185m 36 19 37 Zinc ppm ASTM D5185m 10 34 18 35 Sulfur ppm ASTM D5185m 5060 4976 5241 CONTAMINANTS method limit/base current history1 history1 Silicon ppm ASTM D5185m >20 6 5 5 Sodium ppm ASTM D5185m >75 3 3 2 Potassium ppm ASTM D5185m >20 0 2 0	
Calcium ppm ASTM D5185m 3116 2918 3188 Phosphorus ppm ASTM D5185m 36 19 37 Zinc ppm ASTM D5185m 10 34 18 35 Sulfur ppm ASTM D5185m 5060 4976 5241 CONTAMINANTS method limit/base current history1 history1 Silicon ppm ASTM D5185m >20 6 5 5 Sodium ppm ASTM D5185m >75 3 3 2 Potassium ppm ASTM D5185m >20 0 2 0 Water % ASTM D6304 >0.1 NEG NEG NEG	
Calcium ppm ASTM D5185m 3116 2918 3188 Phosphorus ppm ASTM D5185m 36 19 37 Zinc ppm ASTM D5185m 10 34 18 35 Sulfur ppm ASTM D5185m 5060 4976 5241 CONTAMINANTS method limit/base current history1 history1 Silicon ppm ASTM D5185m >20 6 5 5 Sodium ppm ASTM D5185m >75 3 3 2 Potassium ppm ASTM D6304 >0.1 NEG NEG NEG INFRA-RED method limit/base current history1 history1 history1	
Calcium ppm ASTM D5185m 3116 2918 3188 Phosphorus ppm ASTM D5185m 36 19 37 Zinc ppm ASTM D5185m 10 34 18 35 Sulfur ppm ASTM D5185m 5060 4976 5241 CONTAMINANTS method limit/base current history1 history1 Silicon ppm ASTM D5185m >20 6 5 5 Sodium ppm ASTM D5185m >75 3 3 2 Potassium ppm ASTM D6304 >0.1 NEG NEG INFRA-RED method limit/base current history1 history1 Soot % % *ASTM D7844 0.4 0.3 0.5	
Calcium ppm ASTM D5185m 3116 2918 3188 Phosphorus ppm ASTM D5185m 36 19 37 Zinc ppm ASTM D5185m 10 34 18 35 Sulfur ppm ASTM D5185m 5060 4976 5241 CONTAMINANTS method limit/base current history1 history1 Silicon ppm ASTM D5185m >20 6 5 5 Sodium ppm ASTM D5185m >75 3 3 2 Potassium ppm ASTM D5185m >20 0 2 0 Water % ASTM D6304 >0.1 NEG NEG NEG INFRA-RED method limit/base current history1 history1 Soot % % *ASTM D7844 0.4 0.3 0.5 Nitration Abs/cm *ASTM D7624 >20 9.9 8.7 9.8 <th>ry2</th>	ry2
Calcium ppm ASTM D5185m 3116 2918 3188 Phosphorus ppm ASTM D5185m 36 19 37 Zinc ppm ASTM D5185m 10 34 18 35 Sulfur ppm ASTM D5185m 5060 4976 5241 CONTAMINANTS method limit/base current history1 history1 Silicon ppm ASTM D5185m >20 6 5 5 Sodium ppm ASTM D5185m >75 3 3 2 Potassium ppm ASTM D5185m >20 0 2 0 Water % ASTM D6304 >0.1 NEG NEG NEG INFRA-RED method limit/base current history1 history1 history1 Soot % % *ASTM D7844 0.4 0.3 0.5 Nitration Abs/cm *ASTM D7624 >20 9.9 8.7 9.8	ry2

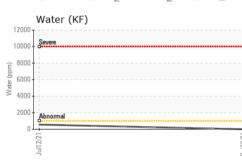


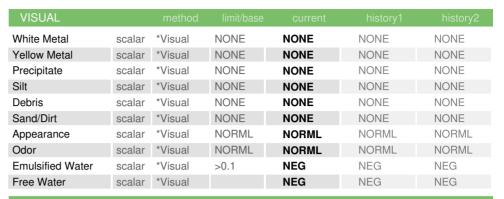
OIL ANALYSIS REPORT



1200	Water (KF)
1000	Power
€ 800	0
Water (ppm)	D+
≥ 400	0
200	Abnormal
	Jul12/21

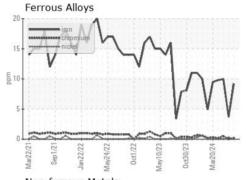


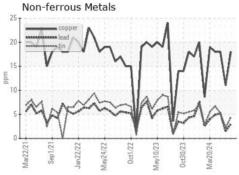


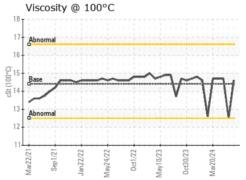


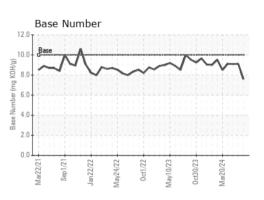
FLUID PROPER	TIES	method				history2
Visc @ 100°C	cSt	ASTM D445	14.4	14.6	12.5	14.7

GRAPHS













Certificate 12367

Laboratory Sample No.

: WearCheck USA - 501 Madison Ave., Cary, NC 27513 : WC0845794 Lab Number : 06236290

Unique Number : 11125124

Test Package : IND 2 (Additional Tests: KF)

To discuss this sample report, contact Customer Service at 1-800-237-1369.

Received **Tested** Diagnosed

: 15 Jul 2024 : 16 Jul 2024

: 16 Jul 2024 - Sean Felton

101 12TH ST CATLETTSBURG, KY US 41169 Contact: CORY GUMBERT

MARATHON PETROLEUM CO.

cagumbert@marathonpetroleum.com T: (606)585-3950

* - Denotes test methods that are outside of the ISO 17025 scope of accreditation. Statements of conformity to specifications are based on the simple acceptance decision rule (JCGM 106:2012)

F: x: