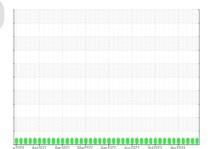


OIL ANALYSIS REPORT

Sample Rating Trend



NORMAL



RECYCLED NH3 OIL (S/N 100502975)

Refrigeration Compressor

USPI ALT-68 SC (--- QTS)

DIAGNOSIS

Recommendation

This is a baseline read-out on the submitted sample.

Contamination

There is no indication of any contamination in the oil. The amount and size of particulates present in the system are acceptable.

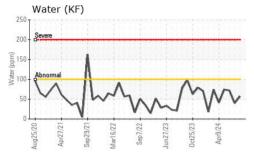
Fluid Condition

The AN level is acceptable for this fluid. The condition of the oil is suitable for further service.

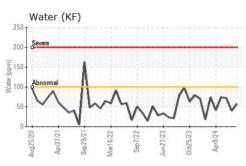
		g2020 Apr20	21 Sep 2021 Mar 2022	Sep2022 Jun2023 Oct2023 A	lpr2024	
SAMPLE INFORM	MATION	method	limit/base	current	history1	history2
Sample Number		Client Info		USP0015023	USP0011975	USP0012863
Sample Date		Client Info		09 Jul 2024	12 Jun 2024	21 May 2024
Machine Age	hrs	Client Info		0	0	0
Oil Age	hrs	Client Info		0	0	0
Oil Changed		Client Info		N/A	N/A	N/A
Sample Status				NORMAL	NORMAL	NORMAL
WEAR METALS		method	limit/base	current	history1	history2
Iron	ppm	ASTM D5185m	>8	0	1	1
Chromium	ppm	ASTM D5185m	>2	0	<1	<1
Nickel	ppm	ASTM D5185m		0	0	0
Titanium	ppm	ASTM D5185m		0	0	<1
Silver	ppm	ASTM D5185m	>2	0	0	0
Aluminum	ppm	ASTM D5185m	>3	0	0	0
Lead	ppm	ASTM D5185m	>2	0	0	<1
Copper	ppm	ASTM D5185m	>8	0	0	<1
Tin	ppm	ASTM D5185m	>4	0	0	<1
Vanadium	ppm	ASTM D5185m		0	0	0
Cadmium	ppm	ASTM D5185m		0	0	0
ADDITIVES		method	limit/base	current	history1	history2
Boron	ppm	ASTM D5185m		0	0	0
Barium	ppm	ASTM D5185m		0	0	<1
Molybdenum	ppm	ASTM D5185m		0	0	<1
Manganese	ppm	ASTM D5185m		0	0	0
Magnesium	ppm	ASTM D5185m		0	<1	<1
Calcium	ppm	ASTM D5185m		0	0	0
Phosphorus	ppm	ASTM D5185m		0	0	0
Zinc	ppm	ASTM D5185m		0	0	<1
Sulfur	ppm	ASTM D5185m	50	4	0	46
CONTAMINANTS		method	limit/base	current	history1	history2
Silicon	ppm	ASTM D5185m	>15	2	2	4
Sodium	ppm	ASTM D5185m		_ <1	0	0
Potassium	ppm	ASTM D5185m	>20	0	<1	<1
Water	%	ASTM D6304		0.005	0.004	0.007
ppm Water	ppm	ASTM D6304		57	40	72
FLUID CLEANLIN	ESS	method	limit/base	current	history1	history2
Particles >4µm		ASTM D7647		221	365	332
Particles >6µm		ASTM D7647	>2500	78	113	97
Particles >14µm		ASTM D7647	>320	6	5	12
Particles >21µm		ASTM D7647	>80	1	1	3
Particles >38µm		ASTM D7647	>20	0	0	1
Particles >71µm		ASTM D7647	>4	0	0	0
Oil Cleanliness		ISO 4406 (c)	>/18/15	15/13/10	16/14/10	16/14/11
FLUID DEGRADA	TION	method	limit/base	current	history1	history2
Acid Number (AN)	mg KOH/g	ASTM D974	0.005	0.014	0.014	0.014

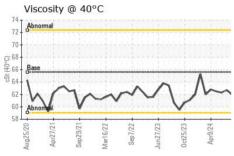


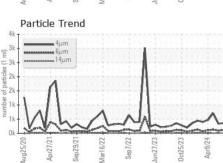
OIL ANALYSIS REPORT

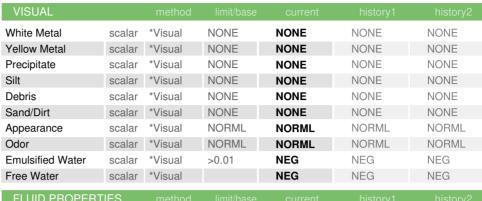


Par 4k T	ticle T	rend						
26	4 _J ,1 6 _J ,1 14 _j							
Sappized Jo January Land Jo January Land Jo January Land Land Land Land Land Land Land Land	1							
quality 1k	M	~~	1	~	L	~	~^	-
Aug25/20	Apr27/21	Sep29/21.	Mar16/22	Sep7/22	Jun27/23	Oct25/23	Apr9/24	









I LOID I HOI LITTILO		ILO	memou			Thistory i	HISTOLYZ
١	Visc @ 40°C	cSt	ASTM D445	65.6	62.0	62.7	62.3

SAMPLE IMAGES	method	

Color

Bottom



GRAPHS Ferrous Alloys Particle Count 491 520 122,880 30,720 7,680 1,920 Non-ferrous Metals 480 120 Viscosity @ 40°C Acid Number (mg KOH/g) 0.02 0.0





Certificate 12367

Laboratory Sample No.

: USP0015023 **Lab Number** : 06240415 Unique Number : 11129249 Test Package : IND 2

: WearCheck USA - 501 Madison Ave., Cary, NC 27513 Received : 18 Jul 2024

> Tested : 19 Jul 2024 Diagnosed

: 19 Jul 2024 - Doug Bogart

TYSON BS -SPRINGDALE-USP

600 BERRY ST SPRINGDALE, AR US 72764

Contact: VERNON MARS

To discuss this sample report, contact Customer Service at 1-800-237-1369.

* - Denotes test methods that are outside of the ISO 17025 scope of accreditation.

Statements of conformity to specifications are based on the simple acceptance decision rule (JCGM 106:2012)

T:

F: