

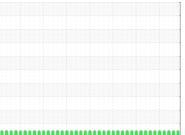
TBN-QC10

Area TBN

Component **Oil** Fluid

OIL ANALYSIS REPORT

Sample Rating Trend





NORMAL

102 Ex-1022 Ex-1022 Ex-1022 Ex-1022 Ex-1022 Ex-1022

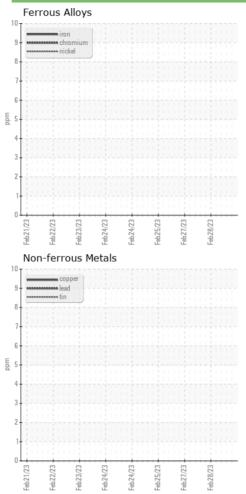
SAMPLE INFORM	IATION	method	limit/base	current	history1	history2
Sample Date		Client Info		01 Mar 2023	28 Feb 2023	28 Feb 2023
Machine Age	HR	Client Info		0	0	0
Oil Age	HR	Client Info		0	0	0
Oil Changed		Client Info		N/A	N/A	N/A
Sample Status				NORMAL	NORMAL	NORMAL
SAMPLE IMAGES		method	limit/base	current	history1	history2
Color				no image	no image	no image
Bottom				no image	no image	no image

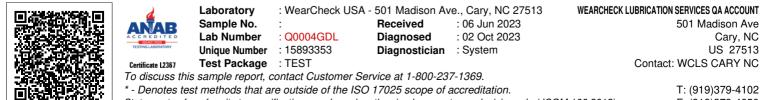
{not provided} (--- GAL)



OIL ANALYSIS REPORT

GRAPHS





____ Statements of conformity to specifications are based on the simple acceptance decision rule (JCGM 106:2012)

F: (919)379-4050